

More Precision

optoNCDT // Laser displacement sensors (triangulation)



optoNCDT 23x0

High precision laser sensors

from page 34



Model	Technology	Measuring range	Repeatability	Linearity
optoNCDT 2300		2 - 300 mm	0.03 μm	from 0.02 %
optoNCDT 2300BL		2 - 50 mm	0.03 μm	from 0.02 %
optoNCDT 2300LL		2 - 50 mm	0.1 μm	from 0.02 %
optoNCDT 2300-2DR		2 mm	0.03 μm	from 0.03 %
optoNCDT 2310		10 - 50 mm	0.5 μm	from 0.03 %

optoNCDT 17x0 optoNCDT 1910

Laser sensors for special measurement tasks

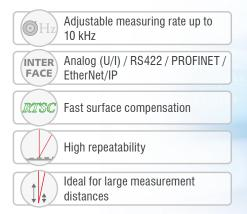
from page 46



Model	Technology	Measuring range	Repeatability	Linearity
optoNCDT 1750BL		2 - 750 mm	0.8 μm	from 0.06 %
optoNCDT 1750-DR		2 - 20 mm	0.1 μm	0.08 %
optoNCDT 1710		50 mm	from 7.5 μm	0.10 %
optoNCDT 1710BL	1/4	50 / 1000 mm	7.5 μm	from 0.10 %
optoNCDT 1760	1/4	1000 mm	from 7.5 μm	0.10 %
optoNCDT 1910	1/4	500 / 750 mm	from 20 µm	0.07 %

Powerful laser sensors for special applications

optoNCDT 17x0 / optoNCDT 1910



The optoNCDT 1910, 1710 and 1750 series laser sensors are designed for fast and precise measurements in industrial applications. The models are used for demanding surfaces and impress in measurements where large distances are required. Innovative evaluation algorithms and improved components enable high accuracy and dynamics. The high-performance optical system generates a small light spot onto the target which enables the detection of even the smallest of components reliably. The pigtail cable in conjunction with the internal controller reduces the installation effort for the sensors to a minimum.

The intelligent exposure control for demanding surfaces

The optoNCDT 1750 sensors feature real-time surface compensation. The real-time surface compensation feature (RTSC) determines the amount of reflection from the target surface during continuous exposure and in real-time. The exposure time or the amount of light produced by the laser is optimally matched to the reflection characteristics of the target surface. This enables extremely reliable measurements even on reflecting surfaces. The optoNCDT 1910 sensors use Advanced Surface Compensation and are also highly resistant to ambient light.

Ideal for industrial applications


Different output signals enable the integration of the sensor into plant and machine control systems. As well as analog voltage and current outputs, a digital interface provides distance information from the sensor. Due to the universal setting and evaluation possibilities, the sensors meet all the requirements for use in industrial applications.



Model	Technology	Measuring range	Repeatability	Linearity
optoNCDT 1750BL		2 - 750 mm	0.8 μm	from 0.06 %
optoNCDT 1750-DR		2 - 20 mm	0.1 μm	0.08 %
optoNCDT 1710		50 mm	from 7.5 μm	0.10 %
optoNCDT 1710BL	1/4	50 / 1000 mm	7.5 μm	from 0.10 %
optoNCDT 1760	1/4	1000 mm	from 7.5 μm	0.10 %
optoNCDT 1910	1/2	500 / 750 mm	from 20 µm	0.07 %

Large distance and large measuring range

The optoNCDT long-range models are used to cover a large measuring range or to measure from a large distance to the target. The long-range laser sensors combine high accuracy and large measuring distances.




Measurement distances up to 2 m


Application examples



Geometry testing of reflective glass parts



Position check of plastic components



Position measurement of red-hot glowing pipes



Long range / Blue laser - optoNCDT 1710BL

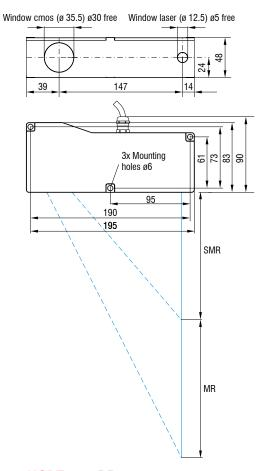
Model		ILD1710-50BL	ILD1710-1000BL			
Measuring range		50 mm	1 000 mm			
Start of measuring range		550 mm	1 000 mm			
Mid of measuring range		575 mm	1 500 mm			
End of measuring range		600 mm	2 000 mm			
Measuring rate		4 adjustable stages: 2.5 kHz / 1.25 kHz / 625 Hz / 312.5 Hz				
Linearity [1]		$< \pm 50 \mu m$ $< \pm 1000 \mu m$				
Linearity (< ±0.1 % FSO				
Resolution [2]		7.5 µm	100 μm			
	SMR					
Light spot diameter [3]	MMR	400 x 500 μm	2500 5000 μm			
	EMR					
Light source		Semiconductor laser <1	mW, 405 nm (blue violet)			
Laser class		Class 2 in accordance with	DIN EN 60825-1: 2022-07			
Permissible ambient light		10,00	00 lx			
Supply voltage		11 3	0 VDC			
Max. current consumption		150 mA (24 V)				
Signal input		Zero, las	er on/off			
Digital interface		RS422	(14 bit)			
Analog output		4 20 mA	/ 0 10 V			
Switching output		1 x error / 2 x limit va	alues (configurable)			
Connection		integrated pigtail 0.25 m with 14-pin ODU plug, r (see accessories for sui				
Installation		Screw connection via	three mounting holes			
Temperature range	Storage	-20 +70 °C (non-condensing)				
remperature range	Operation	on 0 +50 °C (non-condensing)				
Shock (DIN EN 60068-2-27)		15 g / 6 ms in 3 axes				
Vibration (DIN EN 60068-2-6)		2 g / 20 500 Hz				
Protection class (DIN EN 6052	9)	IP65				
Material		Aluminum housing				
Weight		approx. 800 g (incl. pigtail)				
Control and display elements		Select & function keys: output type, measuring rate, type of averaging, averaging number, error analog, synchronization, operation mode, trigger mode, baud rate, data format; display of measured values via PC with sensorTOOL; 5x color LEDs for status display				

^[1] FSO = Full Scale Output; the specified data apply to white, diffuse reflecting surfaces (Micro-Epsilon reference ceramic for ILD sensors)
[2] Measuring rate 2.5 kHz, without averaging
[3] ±10 %; SMR = Start of measuring range; MMR = Mid of measuring range; EMR = End of measuring range

Dimensions

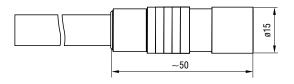
optoNCDT 17x0

optoNCDT 1710BL

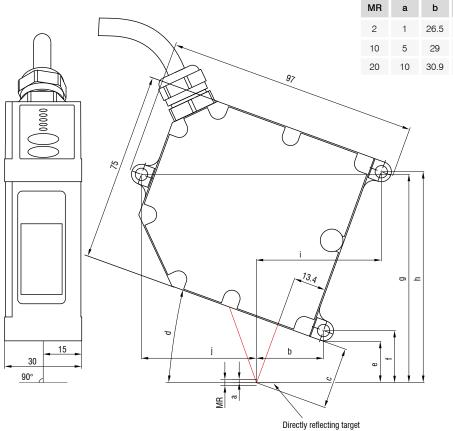


MR	SMR
50	550
1000	1000

Connector (sensor side)

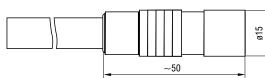


optoNCDT 1750DR



IR a b c d e f g h i j 2 1 26.5 25 20° 16.7 20.7 82.6 83.7 49.5 45.6 0 5 29 35.5 17.6° 28.3 32.3 91.1 96.2 49.2 45.7 0 10 30.9 63.5 11.5° 58.6 62.6 113.2 128.2 44.3 49.6

Connector (sensor side)



Connection possibilities

optoNCDT 17x0 / 1910

optoNCDT 1700 / 1750 / 1760

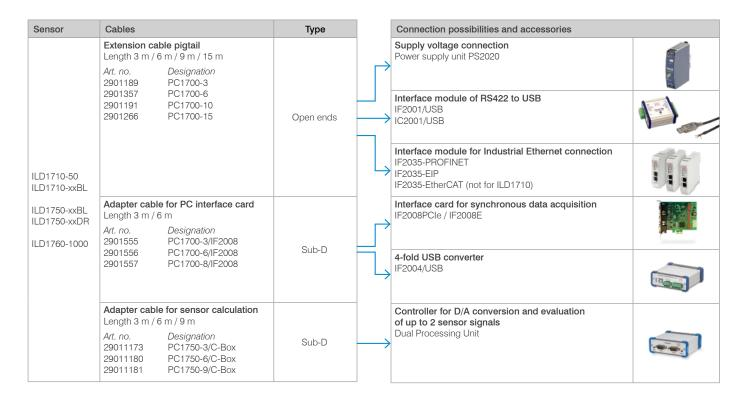
Drag-chain suitable extension and adapter cables

Cable diameter: $6.8 \pm 0.2 \text{ mm}$

Drag chain: yes
Robot: no

Temperature range: -40 ... 90 °C (moving /not moving)

Bending radius: > 55 mm (fixed installation / dynamic / drag chain)



Robot-suitable extension cables

Cable diameter: max. 9 mm

Drag chain: no Robot: yes

Temperature range: -40 ... 70 °C (moving / not moving)

Bending radius: 110 mm (dynamic)

Sensor	Cables	Туре		Connection possibilities and accessories		
	Extension cable pigtail: Length 3 m / 6 m / 9 m / 15 m			Connection supply voltage PS2020		
ILD1710-50	Art. no. Designation 2901494 PCR1700-5				A. C. C.	
ILD1710-xxBL	2901299 PCR1700-10	PCR1700-10		Interface module from RS422 to USB	1 NO 2	
ILD1750-xxBL ILD1750-xxDR		Open ends	\longrightarrow	IC2001/USB		
ILD1760-1000				Interface module for Industrial Ethernet connection	562	
				IF2035-PROFINET IF2035-EIP IF2035-EtherCAT (not for ILD1710)		

Extension cables for high temperatures

Cable diameter: max. 7.5 mm

Drag chain: no Robot: no

Temperature range: -55 ... 250 °C (moving)

-90 ... 250 °C (not moving)

Bending radius: > 40 mm (fixed installation)

> 75 mm (dynamic)

Sensor	Cables		Туре	Connection possibilities and accessories		
	Extension ca temperature Length 3 m /	•		Supply voltage connection Power supply unit PS2020		
ILD1710-50 ILD1710-xxBL ILD1750-xxBL ILD1750-xxDR	Art. no. 29011091 29011092 29011094	Designation PC1700-3/OE/HT PC1700-6/OE/HT PC1700-15/OE/HT	Open ends	Interface module of RS422 to USB IF2001/USB		
ILD1760-1000				Interface module for Industrial Ethernet connection IF2035-PROFINET IF2035-EIP IF2035-EtherCAT (not for ILD1710)	() stars	

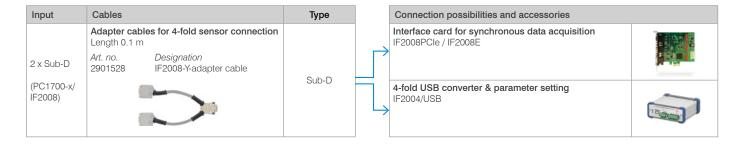
Other cables

Cable diameter: 6.7 mm
Drag chain: yes
Robot: no

Temperature range: -40 ... 80 °C

Bending radius: > 27 mm (fixed installation)

> 51 mm (dynamic)



optoNCDT 1910


see Connection possibilities optoNCDT 1900 on pg. 32.

Accessories

optoNCDT

IF2035: Interface module for Industrial Ethernet connection


- Connection of RS422 or RS485 interfaces to PROFINET / Ethernet/
 IP / EtherCAT
- Synchronization output for RS422 sensors
- 2 network connections for different network topologies
- Data rate up to 4 MBaud
- 4-fold oversampling (with EtherCAT)
- Ideal for confined spaces due to a compact housing and DIN rail mounting



IF2008PCIe/IF2008E:

Interface card for synchronous data acquisition

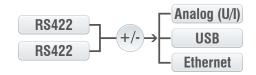
- IF2008PCle Basic PCB: 4 digital signals and 2 encoders
- IF2008E Expansion board: 2x digital signals, 2x analog signals and 8x I/O signals
- Absolutely synchronous data acquisition for multi-channel applications (e.g. for planarity or thickness measurement)



Dual Processing Unit: Controller for D/A conversion and evaluation of up to 2 sensor signals

- Fast D/A conversion (16 bit, with a maximum of 100 kHz) of 2 digital input signals or calculation of 2 digital sensor signals
- Averaging functions and calculation of thickness, step, diameter, ovality and radial run out
- Trigger input
- Multi-function output
- Measurement value output via Ethernet, USB, analog output 4 ... 20 mA/0 ... 5 V / 0 ... 10 V / ±5 V / ±10 V (scalable via web interface)
- 2x switching outputs for sensor or Dual Processing Unit status
- Parallel data output via three output interfaces
- Two filter possibilities
- Post-linearization of measured values or calculated values
- Easy parameter setting via web interface (controller and sensors)





IF2008/ETH: Interface module for Ethernet connection of up to 8 sensors

- Integration of eight sensors or encoders with RS422 interface in Ethernet network
- Four programmable switching in-/outputs (TTL and HTL logic)
- Fast data acquisition and output up to 200 kHz
- Simple parameter set up via web interface



IC2001/USB Single-channel converter cable RS422/USB

- Conversion from RS422 to USB
- 5-core interface cable without outer shield
- Easy sensor connection via USB
- Supports baud rates from 9.6 kBaud to 1 MBaud
- Ideal for integration into plant and machinery




IF2001/USB: Interface module from RS422 to USB

- Conversion from RS422 to USB
- Signals and functions such as laser on/off, switch signals and function output
- Supports baud rates from 9.6 kBaud to 12 MBaud
- Robust aluminum housing
- Easy sensor connection via screw terminals (plug and play)
- Parameter setting (converter and sensors) via software



IF2004/USB: 4-fold interface module from RS422 to USB

- Conversion of 4 digital signals (RS422) to USB
- 4x trigger inputs, 1x trigger output
- Synchronous data acquisition
- Parameter setting (converter and sensors) via software



Connection of 4 sensors via IF2008-Y-adapter cable

Protective housings for demanding environments

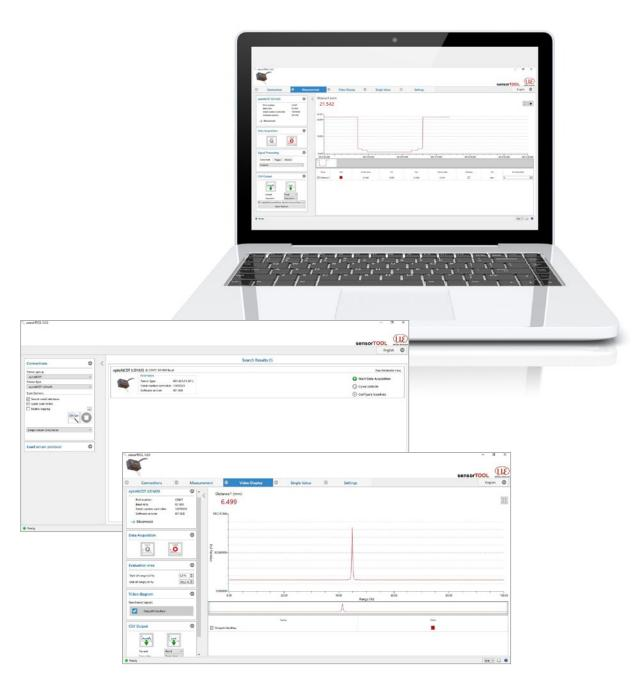
optoNCDT

	SGH & SG	000505			
Protective housing Size S		Protective housing Size M		SGHF-HT model	
SGH	SGHF	SGH	SGHF		
() () () () () () () () () ()	600 mm	and the second	TIE WAS		
(140 x 140	x 71 mm)	(180 x 140	x 71 mm)	(260 x 180 x 154 mm)	
Water-resistant housing protects the sensor from solvents and detergents.	Ideal with high ambient temperatures. The integrated air cooling of the housing offers	Water-resistant housing protects the sensor from solvents and detergents.	Ideal with high ambient temperatures. The integrated air cooling of the housing offers	Water-cooled protective housing with window and compressed-air connection for measurement tasks in ambient temperatures up to 200 °C.	
	optimum protection for the sensor.		optimum protection for the sensor.	Maximum temperature of cooling water T(max) = 10 °C Minimum water flow rate Q(min) = 3 liters/min	
Size S su	itable for	Size M suitable for		Suitable for	
ILD1750-	20BL	ILD1750-500BL		ILD1710-50 / -50BL	
ILD1750-	200BL	ILD1750-750BL		ILD1710-1000 / -1000BL	
ILD2300-	2 / -2LL / -2BL	ILD2300-200		ILD1750-500BL	
ILD2300-	5 / -5BL	ILD2300-300		ILD1750-750BL	
ILD2300-10 / -10LL / -10BL		ILD2310-10		ILD2300-200	
ILD2300-20 / -20LL		ILD2310-20		ILD2300-300	
ILD2300-50 / -50LL		ILD2310-40		ILD2310-10	
ILD2300-100				ILD2310-20	
				ILD2310-40	
				ILD2310-50BL	

Protective housing SGHF ILD1900 Compact protective housing which is simply attached to the sensor. The protective housing has an air purge for cleaning the protective windows. It also cools the sensor. Suitable for ILD1900-6 / -6LL ILD1900-10 / -10LL ILD1900-25 / -25LL ILD1900-50 / -50LL ILD1900-100 ILD1900-200 ILD1900-500

sensorTOOL

The Micro-Epsilon sensorTOOL is a powerful software that is used to operate one or more optoNCDT sensors. The sensorTOOL can be used to access the sensor connected to the PC, display its complete data stream and save it in a file (in Excelcompatible CSV format). The sensor is configured via its web interface.



Free download

All software tools, drivers and documented driver DLL for easy integration of the sensors into existing or internally-generated software are available free of charge under www.micro-epsilon.de/download

Sensors and Systems from Micro-Epsilon



Sensors and systems for displacement, distance and position



Sensors and measurement devices for non-contact temperature measurement



Measuring and inspection systems for metal strips, plastics and rubber



Optical micrometers and fiber optics, measuring and test amplifiers



Color recognition sensors, LED analyzers and inline color spectrometers



3D measurement technology for dimensional testing and surface inspection